

Silva Workstations

Design by **Nurus D Lab**

Silva Workstations

Silva workstations help organize workspaces in accordance with changing number of employees. Ensuring workspaces are organized efficiently and productively in different business lines, Silva workstations strengthen communication between employees and revive team spirit.

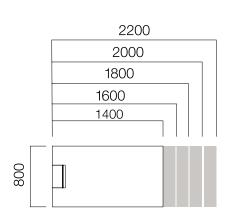
In addition to accessories and panels featured in this collection, Silva can also be utilized with accessories from Tools product group to establish personal workspaces and customize workspaces for individuals. Similarly, different Nurus storage units can be utilized along with Silva collection to shape your office to meet your needs.

Design by Nurus D Lab

Always up-to-date with science and technology, Nurus D-Lab designs products that are ahead of their time. Through human-centered observation, prototyping and in respect to trending needs and dreams, the team works diligently. Coming up with meaningful and reflective design solutions only marks the start of the process: From strategy to launch and support, D-Lab manages it all. Each detail is attended and tested through at the advanced level.

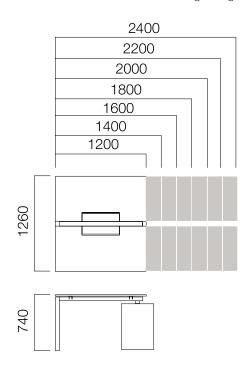


W:80 cm Extension Desk

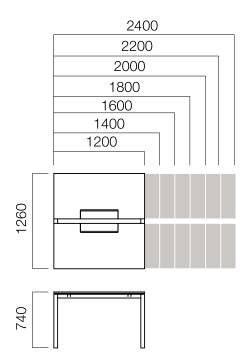


*W:80 cm. tables can be mounted with more than one extension tables.

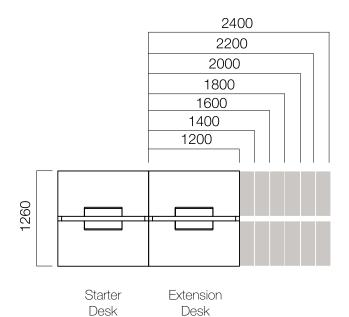




W:126 cm Desk



W:126 cm Extension Desk

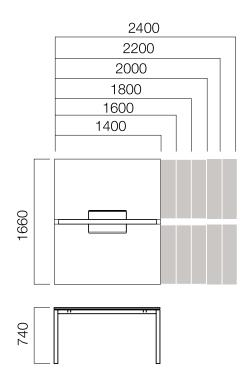


*W:126 cm. tables can be mounted with more than one extension tables.

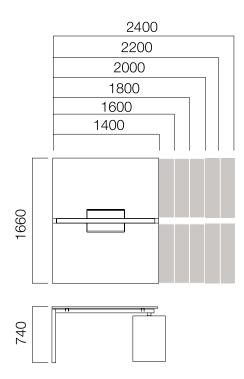
** W:126 cm extension table systems can be utilized with standard Nurus nightstands instead of L:1200 external outer legs.



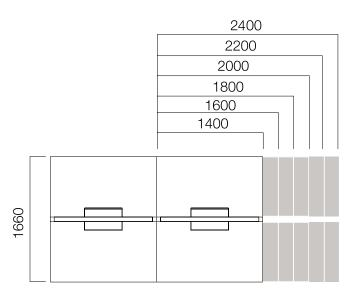
W:166 cm Desk



W:166 cm Desk with Single Leg



W:166 cm Extension Desk



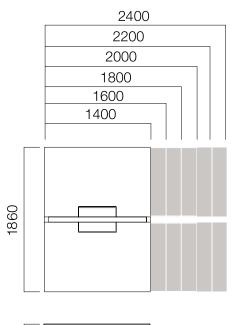
Starter Desk Extension Desk

*W:166 cm. tables can be mounted with more than one extension tables.

** L: 1600, 1800, and 2000 cm extension table systems can be utilized with standard Nurus nightstands instead of outer legs with W:166 cm.

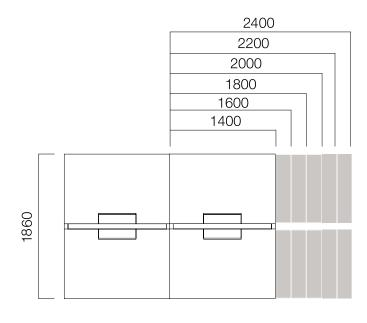
DIMENSIONS (mm)

W:186 cm Desk



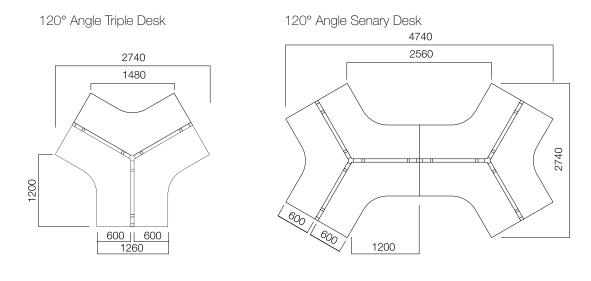


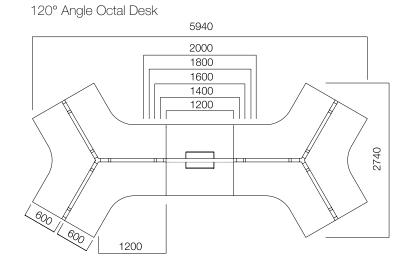
W:186 cm Extension Desk



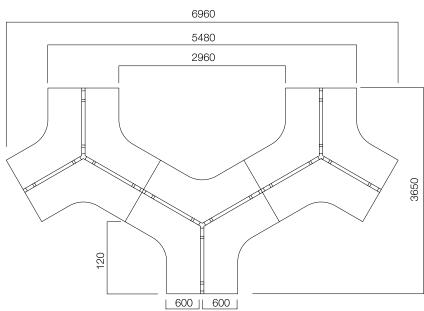
Starter Desk Extension Desk

DIMENSIONS (mm)





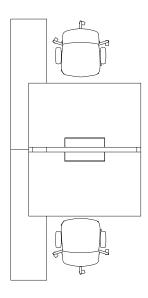
* 120° tables can be utilized with standard Nurus nightstands instead of outer legs.

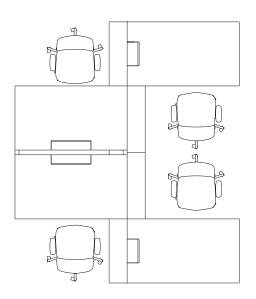


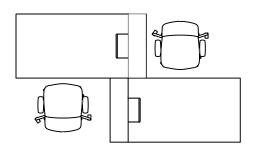
Ennead Table

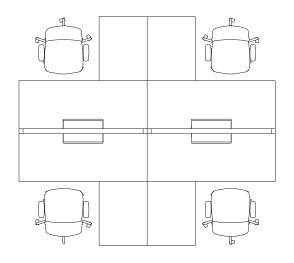
DIMENSIONS (mm)

Various Configurations with Nurus Cabinet Systems







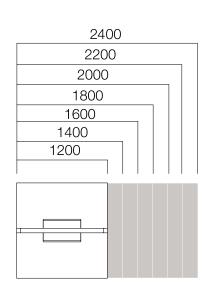


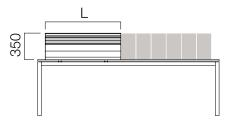


DIMENSIONS (mm)

Middle Panel and Side Panel

Middle Panel with Accessory Strip

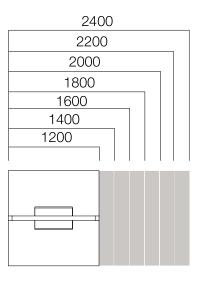


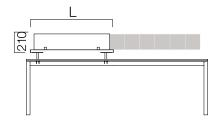


L: -20 cm from table length.

** Can only be utilized between double tables.

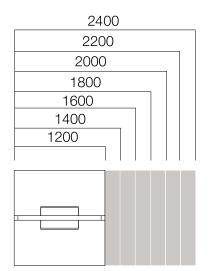
Accessory Strip

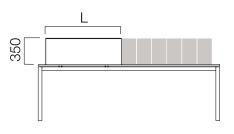




L: -20 cm from table length.

** Accessory strip can be mounted with L: 100, 120, 140 and 160 cm acrylic panels. 18/8 mm Thin Middle Panel





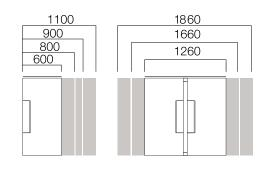
L: -20 cm from table length.

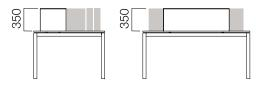
** Can be utilized in front of single tables and between double tables.

DIMENSIONS (mm)

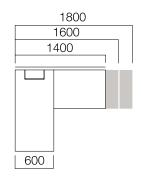
Middle Panel and Side Panel

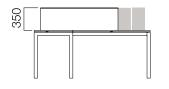
18 mm Thin Side Panels





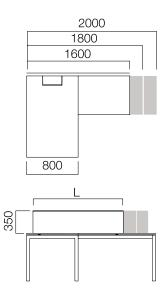
- L: -20 cm from table length.
- W:60 cm Table + Whatnot Thin Side Panel



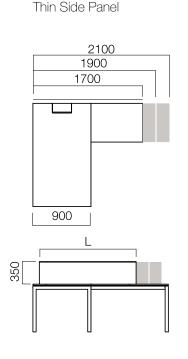


*L: Slab Length + Whatnot Length -20 cm.

W:80 cm Table + Whatnot Thin Side Panel



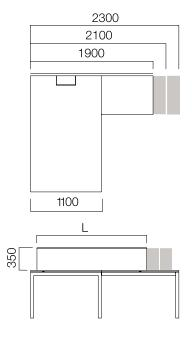
DIMENSIONS (mm)



W:90 cm Table + Whatnot

*L: Slab Length + Whatnot Length -20 cm.

W:110 cm Table + Whatnot Thin Side Panel



*L: Slab Length + Whatnot Length -20 cm.

Dimensions defined in millimetres.

Materials

Table legs are made of powder painted metal. Table slabs can be chosen from melamine, natural veneer, vinterio veneer, or recomposed veneer. Middle panel choices include natural veneer, vinterio veneer, recomposed veneer, lacquered and fabric.*

*Please refer to technical document for more information.